



ELEVATED DESIGN & EXPERIENCE

The Alta Labs AP6 Access Point features a compact form factor and a sleek aesthetic design allowing seamless integration into corporate, commercial, and residential environments. The AP is powered over Ethernet for simple, clean installation. Versatile mounting hardware is included featuring our proprietary QuickMount™ technology for quick, simple mounting.

FEATURES

- · Superior Range and Performance
- · Scalable Cloud-Based Management
- · Mobile App
- AltaPass[™] Multi-Password Technology
- · DPI Engine
- · High Performance WiFi 6
- · Hotspot Functionality
- · On-The-Fly Changes and Scanning
- Wireless Network Color Coding
- · SSID Broadcasting Flexibility
- · Customizable Dashboard
- · Status Snapshots
- · Device Cards

Superior Range and Performance

Our proprietary antenna design provides superior range and performance. Engineered by a team with extensive WiFi design expertise, the AP6 provides seamless roaming and advanced traffic management to ensure a superior WiFi experience.







Scalable Cloud-Based Management

Alta Labs provides an intuitive and easy-to-use cloud-based management interface for Alta Labs access points and switches. Designed for optimum scalability using a high-availability architecture for the ultimate in convenience and worldwide accessibility. Built on a worldwide content delivery network to optimize response and latency, our global cloud infrastructure ensures geographically optimized connectivity through our redundant network.

Deploy and manage multiple sites quickly and easily. Add, delete, or rename sites instantly. Toggle between sites from a site selection drop-down. Each site contains its own data set.



Mobile App

Monitor and manage your networks from the convenience of your mobile device using the Alta Networks app. Sign up for an Alta Labs account using just your name, email, and password or sign in using your Google or Apple account.







AltaPass™ Multi-Password Technology

AltaPass is a unique Alta Labs feature that allows clients to connect to the same wireless network SSID using different passwords. Clients are provided with different network and internet access levels based on the password they used to connect to the network.

When a password is created, select from one of the predefined standard use cases. The password can then also be associated with a specific upload or download rate, a VLAN, or set to bypass the filtering rules, the hotspot functionality, or to ignore the schedule.

- Standard/Small Typical network with less than 100 WiFi clients/devices
- Large Optimized for hundreds to thousands of WiFi clients/devices
- IoT Restricted to Internet and local incoming connections only
- · Internet only Restricted to Internet only
- · Guest Restricted to Internet and IoT devices







Advanced Filtering - DPI Engine

The Alta Labs access points have a built-in powerful Deep Packet Inspection (DPI) engine. By incorporating this feature directly in the access points, there is no need to purchase additional

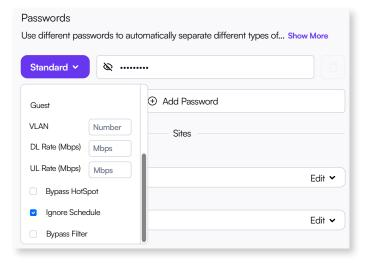
hardware to take advantage of this powerful tool.

Restrict access to websites, applications, or application types. Filter settings are easily applied in the Alta Labs web management interface.

Select applications or application types in the Block Applications drop-down menu. Block websites by typing in their domain names in the Block Domains field.

Password-Based Exceptions

There are many scenarios where users can't have or don't need their content filtered. The Alta Labs management interface allows you to bypass the site filter policy using our Multi-Password Authentication technology. Define a password to provide to users that bypasses the defined filter rules. If a hotspot has been created, it can also be bypassed. If a schedule has been defined, it can be ignored. Multiple password options can be defined using various combinations of the options.





Device Specific Exceptions

For instances where specific devices should not have their content filtered, adhere to a schedule, or bypass a hotspot, admins can allow individual devices to bypass the filter, schedule, and/or hotspot settings.

Outdoor SmartPlug ×				
Blank values will use defaults.				
Network Type ①	Use Default ∨			
VLAN				
DL Rate (Mbps) ③				
UL Rate (Mbps) ①				
Bypass Hotspot	Yes			
Bypass Schedule	Use Default			
Bypass Filter	Yes			
Device Icon	4			
Reset				





High Performance WiFi 6

Built on Qualcomm's dual-band, 4-stream WiFi 6 networking platform, the AP6 delivers optimal 2.4 GHz and 5 GHz WiFi 6 performance.



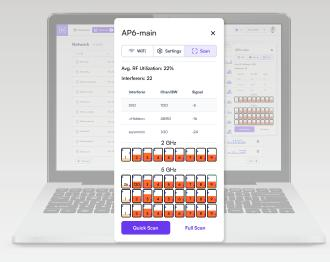
Hotspot Functionality

Built-in functionality to create your own local hotspot with a logo, title page, terms of service, and a final landing page. You also have the option to redirect to an external URL.



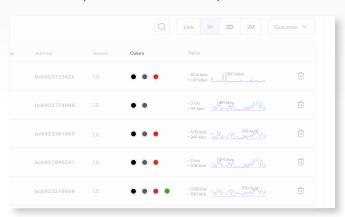
On-The-Fly Changes and Scanning

- Configuration changes do not require a reboot of your network. Changes can be made without taking your network down.
- · Scan your AP environment without disrupting your WiFi network.



Wireless Network Color Coding

Patent pending functionality that allows you to assign groups to wireless SSIDs and then assign membership to wireless access points.





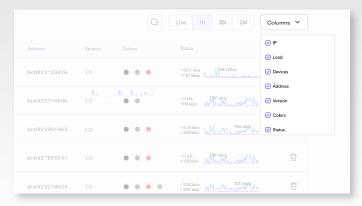


SSID Broadcasting Flexibility

In addition to standard functionality such as hiding your SSID, you can continue broadcasting your SSID during a "scheduled off" event. This provides network admins with the ability to grant users additional time on the network. A user can request access via a captive portal displayed when they try to access the network.

Customizable Dashboard

Customize your dashboard with the information you want to see: IP address, Load, number of devices, MAC address, firmware version, wireless network color assignment, and real-time status details. Details are sortable by column.

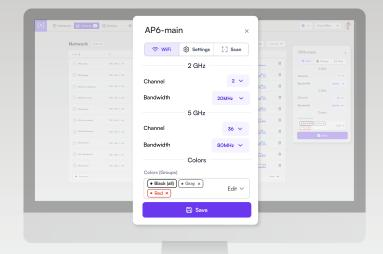


Status Snapshots

View upload and download throughput with a visual timeline on the dashboard for each AP displayed along with the number of connected devices, average processor load, channel load, and average connected devices. Select a snapshot of the last minute, last hour, last two days, or last two months.

Device Cards

Easily view connection details and configure your access points or client connections by clicking the device icon.







SPECIFICATIONS

MECHANICAL		
Dimensions	190 x 125 x 32 mm (7.5 x 4.9 x 1.25")	
Weight	0.4 kg (0.9 lbs)	
Enclosure Material	Top Cover: Polycarbonate, Bottom Cover: Milled Aluminum	
Mount Material	Ceiling/Wall: Polycarbonate, Drop Ceiling: Steel	

HARDWARE		
Network Interface	Ethernet, WiFi, Bluetooth	
Management Interface	(1) GbE RJ45 Port	
Button(s)	Reset/Factory Reset	
LED	Blue, White	
Power Method	PoE+	
Power Supply	PoE+ Enabled Network Switch or 48V, 0.5A PoE Adapter (Optional)	
Supported Voltage Range	42.5-57V DC	
Max. Power Consumption	20W	
Max. Transmit Power	2.4 GHz: 23 dBm @2NSS, 5 GHz: 23 dBm @2NSS	
МІМО	5 GHz: 2 x 2, DL MU-MIMO, DL/UL MU-OFDMA 2.4 GHz: 2 x 2, DL/UL MU-OFDMA Explicit TX beam-forming	
Throughput Rate	2.4 GHz: Up to 573 Mbps, 5 GHz: Up to 2.4 Gbps	
Antenna Gain	2.4 GHz: Up to 4.0 dBi, 5 GHz: Up to 4.1 dBi	
Mounting	Wall, ceiling, drop-ceiling, table top	
Operating Temperature	-30 to 60° C (-22 to 140° F)	
Operating Humidity	5 to 95% Noncondensing	
Certifications	CE, FCC, IC (Visit Alta.inc for a full list of certifications)	











SOFTWARE		
WiFi Standards	802.11a/b/g/n/ac/ax (WiFi4/WiFi5/WiFi6)	
Roaming	802.11r/k/v	
Wireless Security	WPA-PSK, WPA-Enterprise (WPA2/WPA3)	
Multi-BSSID	Supported	
VLAN	802.1Q	
Advanced QoS	802.11e	
Guest Traffic Isolation	Supported	
Concurrent Clients	300+	
Zero Wait DFS	Yes	
Intelligent WiFi Scheduling	Yes	
Hotspot Functionality	Yes	
Scalable	Yes	
Seamless Per-Client Settings	VLAN, Device Type, Rate Limit, Hotspot/Schedule Exception	



SUPPORTED DATA RATES		
802.11a/g	6 Mbps to 54 Mbps	
802.11b	1 Mbps to 11 Mbps	
802.11n	6.5 Mbps to 300 Mbps (Up to MCS 15)	
802.11ac	6.5 Mbps to 1.9 Gbps (Up to MCS 9)	
802.11ax	2.4 GHz: Up to 573 Mbps, 5 GHz: 6.5 Mbps to 2.4 Gbps (Up to MCS 11)	

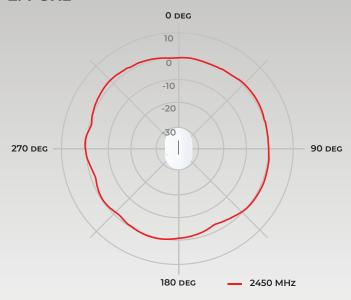
FEATURE COMPARISON

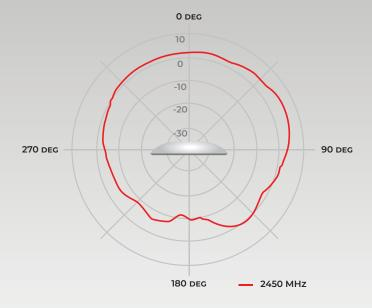
Features	AP6	AP6 PROFESSIONAL
WiFi 6	✓	✓
Bluetooth (For Easy Adoption	✓	✓
Content Filtering	✓	✓
PoE+	✓	✓
2.4 GHz MIMO	2 x 2	2 x 2
5 GHz MIMO	2 x 2	4 x 4
Max WiFi Throughput	3.0 Gbps	6.3 Gbps
4096 QAM	-	✓
IP54 RATED	-	✓

AP6 RADIATION PATTERNS



2.4 GHz





5 GHz

